

# JUST FDA-Approved Eye Drop Emetic For Dogs DROP IT.









## THE FIRST FDA-APPROVED EYE DROP EMETIC FOR DOGS

- Clevor®'s active ingredient ropinirole is a selective dopamine agonist that achieves reliable induction of emesis in dogs.¹
- Non-invasive, ocular administration of Clevor achieves fast and reliable absorption by bypassing the gastrointestinal tract.
- Clevor dose is 1-8 eye drops/dog, dependent on weight, divided equally between both eyes.
- Mean time to first vomit from administration of Clevor is 12 minutes (range 3-37 min). Clevor can be redosed 20 minutes after the first dose, if necessary.
- ▲ Emetic effect of Clevor is short-lived:

  Mean time between the first and the last vomit is 23 minutes.¹ 90% of dogs stop vomiting within 45 min.²

- **Convenient** single-use dropper provides one treatment for a dog.
- Ready for immediate dosing: No need for dose calculations or additional disposables such as syringes or needles.
- A patient-friendly way to medicate: eye drops do not inflict fear or pain on the dog like an injection might do.
- **Easy to use:** In a clinical field study with 132 dogs, 96% of the users assessed the administration to be easy or very easy.<sup>2</sup>



### MOST DOGS EAT HARMFUL THINGS\*

88% EAT THINGS THEY SHOULDN'T 75% DO IT MORE THAN ONCE 24% DO IT MORE THAN 5 TIMES!



Contrary to common belief, this is not just puppy behavior: only 23% of dogs who eat things they shouldn't are younger than 1 year. Items dogs have eaten include foreign objects, human food that is toxic for dogs, medicines and other poisonous substances or even excessive amounts of food.

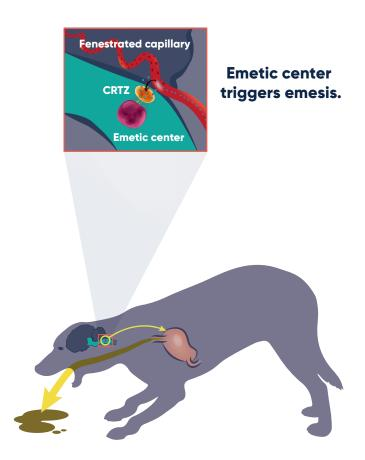
\*Source: Online survey (2015) for dog owners in the US and the UK (n=473): data on file.

QUICK INDUCTION OF EMESIS IS THE KEY!

# ROPINIROLE - NEW ACTIVE SUBSTANCE IN VETERINARY MEDICINE

Ropinirole is a full dopamine agonist with selectivity for dopamine D2-type receptors.<sup>1</sup> Ropinirole mediates induction of emesis very readily in dogs by stimulating these receptors in the chemoreceptor trigger zone (CRTZ) in the brain stem. The emetic effect is generally short and self-limiting. Selectivity of ropinirole also enables complete reversal with a single antidote (dopamine antagonist, e.g. metoclopramide), if necessary.<sup>2</sup>

The selectivity of ropinirole for the dopamine D2-type receptors offers clinical advantages when we need to induce vomiting in dogs. Timely redosing of ropinirole has been proven to increase its efficacy, if the dog does not vomit after the first dose.<sup>2</sup>



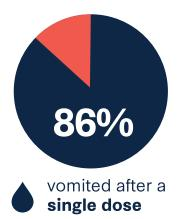
### **IMPORTANT SAFETY INFORMATION**

Do not use in dogs with central nervous system depression or seizures. Do not use in cases of ingestion of sharp foreign objects, corrosive agents (acids or alkalis), volatile substances or organic solvents. CLEVOR® should not be administered in cases with corneal ulceration, ocular irritation, or ocular injury. Do not use when there is a known sensitivity to ropinirole or the inactive ingredients. **ADVERSE REACTIONS MAY INCLUDE:** Transient mild or moderate hyperemia of the eye, ocular discharge, protrusion of the 3rd eyelid and blepharospasm, transient mild lethargy and increased heart rate. Not recommended for use in breeding, pregnant or lactating dogs. CLEVOR® has not been evaluated in dogs with heart or liver impairments or dogs younger than 4.5 months or less than 4 pounds. Dopamine antagonists, neuroleptics and other medicines with antiemetic properties may reduce the effectiveness of ropinirole. CLEVOR® should be administered by a veterinary professional. Gloves and protective eyewear should be worn when administering. Not for use in humans. Keep out of reach of children.

FOR FULL PRESCRIBING DETAILS SEE PAGES 8-10 OR GO TO: https://www.vetoquinolusa.com/clevor-info.

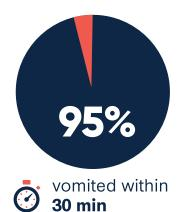
# QUICK AND RELIABLE EMETIC EFFECT

The efficacy and safety of Clevor® were assessed in a randomized, double-blind, placebocontrolled clinical field study with 100 dogs receiving Clevor eye drops.¹





- Mean number of vomits was 4.8
- Mean time between first and last vomit was 23 minutes









# ACCURATE DOSING FOR A DOG

Clevor® eye drops are presented in a 0.3 mL single-use dropper (30 mg/mL) that contains approximately 11 drops.

**Important:** A dog's conjunctival sac can only hold **2 drops at a time**; any more than that will run out of the eye. Do not administer more than 2 drops into one eye at a time.

### **Dose Administration:**



### 1. OPENING THE CONTAINER

- Wear gloves and protective eye wear when handling or administering this product to prevent accidental exposure.
- Open the dropper by twisting off the tail.

### 2. ADMINISTRATION

- Keep the dog's head steady in a slightly upright position.
- Hold the dropper in an upright position without touching the eye.
- Rest your finger on the forehead of your dog to maintain the distance between the dropper and the eye.
- Squeeze the prescribed number of drops into the eye(s).



### 3. STORING THE OPENED CONTAINER

- Clevor is a single use dropper and is light sensitive.
- After administration, with gloves on, return the dropper to the aluminum pouch and place in the carton.



### 4. SECOND DOSE

- If the dog does not vomit, a second dose can be given 20 minutes after administration of the first dose.
- This second dose is the same number of drops as the first dose.
- Thirty minutes after opening, with gloves on, dispose of dropper, aluminum pouch, and carton.





**Dosing Instructions:** Administer the appropriate number of eye drops topically according to Table 1. The number of eye drops administered corresponding to body weight results in a target dose of 3.75 mg/m² (dose band 2.7 - 5.4 mg/m²). If the dog does not vomit within 20 minutes of the first dose, then a second dose may be administered.

TABLE 1. DOSE ADMINISTRATION					
Body weight in kilograms	Body weight in pounds	Total number of eye drops	Example administration		
1.8-5	4-11.1	1	1 drop into either left or right eye		
5.1-10	11.2-22.1	2	1 drop each eye		
10.1-20	22.2-44.1	3	2 drops in one eye and 1 drop in the other eye		
20.1-35	44.2-77.2	4	2 drops in each eye		
35.1-60	77.3-132.3	6	An inital dose of 2 drops in each eye, followed 2 minutes later by 1 drop in each eye		
60.1-100	132.4-220.5	8	An inital dose of 2 drops in each eye, followed 2 minutes later by 2 drops in each eye		

Refer to the Animal Safety Warnings section of Package Insert for treatment of protracted vomiting.



### **CLEVOR®**

### (ropinirole ophthalmic solution)

30 mg/mL

For ophthalmic use in dogs only

Single use dropper

### **CAUTION:**

Federal law restricts this drug to use by or on the order of a licensed veterinarian.

### **DESCRIPTION:**

CLEVOR (ropinirole ophthalmic solution) is a full dopamine agonist with selectivity for the dopamine D2-like receptor family. Each mL of CLEVOR contains 30 mg ropinirole (equivalent to 34.2 mg ropinirole hydrochloride). The chemical name of ropinirole hydrochloride is 2H-Indol-2-one, 4-[2-(dipropylamino)ethyl]-1,3-dihydro-, monohydrochloride. It is pale cream to yellow powder having a molecular weight of 296.84. The molecular formula is C16 H24 N2O·HCL and the structural formula is:

Inactive ingredients: citric acid monohydrate, sodium citrate, sodium chloride.

### INDICATION:

For induction of vomiting in dogs.

### **DOSAGE AND ADMINISTRATION:**

This product should be administered by veterinary personnel.

### **Dosing Instructions:**

Administer the appropriate number of eye drops topically according to Table 1. The number of eye drops administered corresponding to body weight results in a target dose of 3.75 mg/m² (dose band 2.7 - 5.4 mg/m²). If the dog does not vomit within 20 minutes of the first dose, then a second dose may be administered.

Table 1. Dose Administration

Body weight in kilograms	Body weight in pounds	Total number of eye drops	Example administration
1.8 - 5	4 - 11.1	1	1 drop into either left or right eye
5.1 - 10	11.2 - 22.1	2	1 drop each eye
10.1 - 20	22.2 - 44.1	3	2 drops in one eye and 1 drop in the other eye
20.1 - 35	44.2 - 77.2	4	2 drops in each eye
35.1 - 60	77.3 - 132.3	6	An initial dose of 2 drops in each eye, followed 2 minutes later by 1 drop in each eye
60.1 - 100	132.4 - 220.5	8	An initial dose of 2 drops in each eye, followed 2 minutes later by 2 drops in each eye

### Dose Administration:



- Wear gloves and protective eye wear when handling or administering this product to prevent accidental exposure.
- Open the dropper by twisting off the tail.



- Keep the dog's head steady in a slightly upright position.
- Hold the dropper in an upright position without touching the eye.
- Rest your finger on the forehead of your dog to maintain the distance between the dropper and the eye.
- Squeeze the prescribed number of drops in to the eye(s).



- CLEVOR is a single use dropper and is light sensitive.
- After administration, with gloves on, return the dropper to the aluminum pouch and place in the carton.



- If the dog does not vomit, a second dose can be given 20 minutes after administration of the first dose.
- This second dose is the same number of drops as the first dose.
- Thirty minutes after opening, with gloves on, dispose of dropper, aluminum pouch, and carton

Refer to the **Animal Safety Warnings** section for treatment of protracted vomiting.

### **CONTRAINDICATIONS:**

Do not use in dogs with central nervous system depression or seizures. Do not use in cases of ingestion of sharp foreign objects, corrosive agents (acids or alkalis), volatile substances or organic solvents.

Do not use in cases with corneal ulceration, ocular irritation, or ocular injury. Do not use when there is a known sensitivity to ropinirole or the inactive ingredients.

### **WARNINGS:**

### **Human Safety Warnings:**

### Not for use in humans. Keep out of reach of children.

Wear gloves and protective eye wear when handling or administering this product to prevent accidental exposure. In case of accidental eye, oral or skin exposure, flush with water. If wearing contact lenses, eyes should be rinsed first, then remove contact lenses and continue rinsing. Remove contaminated clothing. Ropinirole is a dopamine agonist. Seek medical attention if accidental exposure occurs and show the package insert or label to the physician.

Exposure to this drug may cause adverse reactions such as headache, nausea, vomiting, dizziness, orthostatic hypotension, and sleepiness. Avoid contact with the product if pregnant, planning to become pregnant, or breast-feeding, as exposure has been shown to have adverse effects on embryo-fetal development based on rodent studies.

### **Animal Safety Warnings:**

This product should be administered by veterinary personnel. Dogs should be monitored for CLEVOR-associated clinical signs, including protracted vomiting, salivation, muscle tremors, evidence of abdominal discomfort, lethargy, transient tachycardia, transient decrease in blood pressure and signs of ocular irritation, including conjunctival hyperemia, mild blepharospasm, and protrusion of the third eyelid. These clinical signs are related to the pharmacological action of ropinirole.

To stop protracted vomiting, administer metoclopramide (dopamine D2 antagonist) at a dose of 0.5 mg/kg intravenously (IV) or subcutaneously (SQ). Metoclopramide also decreases the prevalence of most CLEVOR-associated clinical signs.

### **PRECAUTIONS:**

The safe use of CLEVOR has not been evaluated in dogs with cardiac disease or cardiovascular compromise. CLEVOR can cause transient tachycardia and transient decreased systolic blood pressure.

The safe use of CLEVOR has not been evaluated in dogs with hepatic impairment. CLEVOR is metabolized by the liver.

The safe use of CLEVOR has not been evaluated in dogs younger than 4.5 months of age and weight less than 4 pounds.

The safe use of CLEVOR has not been evaluated in dogs that are pregnant, lactating, or intended for breeding.

### **ADVERSE REACTIONS:**

Safety was evaluated during a field study that enrolled 132 dogs (100 in the CLEVOR group and 32 in the vehicle control group). CLEVOR was administered as drops into the eyes at the dose as directed by the dosing table (see **DOSAGE AND ADMINISTRATION**). The following table shows the number of dogs exhibiting ocular, systemic, and clinical pathology adverse reactions.

Table 2: Adverse Reactions Reported During the Study (all dogs)

Organ System	Adverse Reaction	CLEVOR (N=100)	Vehicle control (N=32)
	Conjunctival hyperemia <sup>a</sup>	51 (51%)	6 (19%)
	Protrusion of the third eyelid <sup>a</sup>	38 (38%)	1 (3%)
	Conjunctival discharge <sup>a</sup>	30 (30%)	1 (3%)
	Blepharospasma	19 (19%)	0
Ocular	Conjunctival swelling <sup>a</sup>	3 (3%)	0
	Scratching/rubbing of eyes <sup>a</sup>	4 (4%)	0
	Corneal ulceration	1 (1%)	0
	Corneal fluorescein uptake without corneal ulceration	1 (1%)	0
	Lethargy	41 (41%)	0
	Tachycardia (>160 beats per minute) <sup>a,b</sup>	14 (14%)	0
	Vomiting duration lon- ger than one hour	8 (8%)	0
Sys- temic	Salivation	3 (3%)	1 (3%)
	Trembling	3 (3%)	0
	Diarrhea or soft stool	2 (2%)	1 (3%)
	Anxious	1 (1%)	0
	Borborygmi	1 (1%)	0
	Crystalluria <sup>c</sup>	13 (20%)	3 (15%)
	Pyuria <sup>c</sup>	12 (18%)	3 (15%)
Clinical Patho-	Increased liver enzymes <sup>d</sup>	3 (3%)	0
logy	Decreased blood glucose	2 (2%)	0
	Increased prothrombin time	1 (1%)	0

<sup>&</sup>lt;sup>a</sup> Assessment performed 30 minutes after dose administration

Note: If any animal experienced the event more than once, only the first occurrence was tabulated.

To report suspected adverse events call 1(800) 835-9496, for technical assistance or to obtain a copy of the SDS, contact Vetoquinol USA, Inc. at 1 (800) 267-5707 or www.vetoquinolusa.com.

For additional information about adverse drug experience reporting for animal drugs, contact FDA at 1-888-FDA-VETS or online at www.fda.gov/reportanimalae.

### **CLINICAL PHARMACOLOGY:**

Ropinirole is a full dopamine agonist with selectivity for the dopamine D2-like receptor family. Ropinirole induces vomiting by activating the D2-like receptors in the chemoreceptor trigger zone, located in the area postrema, which transmits the information to the vomiting center to trigger vomiting.

Absorption: Ropinirole solution is rapidly absorbed after ocular administration in dogs. The systemic bioavailability of the drug by this route of administration is 18 to 28%. The maximum concentration ( $C_{\text{max}}$ ) after ocular administration at the target dose level of 3.75 mg/m² was 25.6 ± 7.75 ng/mL at 10 to 20 minutes ( $T_{\text{max}}$ ).  $C_{\text{max}}$  in dogs that had to be re-dosed 20 minutes after the first administration was 34.2 ± 11.0 ng/mL at a  $T_{\text{max}}$  of 10 to 60 minutes. Vomiting generally starts before the  $C_{\text{max}}$  in plasma is reached. No direct correlation between the drug concentration in plasma and the duration of vomiting was observed after ocular administration.

Distribution: Ropinirole has a relatively large apparent volume of distribution. In dogs the volume of distribution (Vd) was  $5.63 \pm 1.40$  L/kg after intravenous administration. The fraction bound to plasma proteins in dogs has been reported as 37%.

Metabolism and Elimination: Ropinirole is mainly eliminated by hepatic metabolism.<sup>1,2</sup> The half-life of elimination (t<sup>1/2</sup>) is approximately 4 hours after intravenous administration to dogs. Biotransformation occurs by dealkylation, hydroxylation and subsequent conjugation with glucuronic acid or oxidation to carboxylic acid.<sup>3,4</sup> Excretion occurs mainly as metabolites in the urine.

### **EFFECTIVENESS:**

Effectiveness was demonstrated in a multi-center, vehicle-controlled, randomized and masked field study in client-owned dogs of various breeds. Dogs enrolled in the study were 7 months to 15 years of age and weighed 1.9 to 66.3 kg. In this study, 132 dogs were enrolled and randomized to treatment with CLEVOR (n=100) or vehicle control (n=32). The effectiveness evaluation population included 99 CLEVOR treated dogs and 29 vehicle control dogs.

Dogs received a dose administered as drops into the eye(s) approximately 1 hour after a meal. The dose was administered according to weight (see Dosage and Administration). If the dog did not vomit within 20 minutes of the first dose, a second dose was administered.

Treatment success was defined for each dog as vomiting within 30 minutes of treatment. The percent of treatment success for CLEVOR was greater than vehicle control. The confidence interval around the estimated success rate 0.969 was (0.831, 0.995).

Table 3. Number and % Effectiveness for CLEVOR and Vehicle Control

Time to Vomit		CLEVOR ® (n=99)	Vehicle Control (n=29)
	0-30 minutes	94 (95%)	0 (0%)

The time to first vomition, the number of times the dog vomited, and the description of vomit were evaluated as secondary variables and support the effectiveness of CLEVOR for induction of vomiting in dogs. Eighty-five dogs (86%) in the CLEVOR group vomited within 20 minutes and therefore did not require a second dose. The time to first vomition ranged from 3 minutes to 37 minutes with a mean of 12 minutes. The duration between first and last vomiting episodes ranged from 0 to 108 minutes with a mean duration of 23 minutes. Eight dogs had vomiting episodes over a duration longer than an hour. Five of these eight dogs were administered an antiemetic (metoclopramide). The number of vomits ranged from 0 to 13 vomits with a mean of 4.8 vomits per dog. Of the dogs that vomited, 96% of the dogs produced a vomit containing the meal that had been fed approximately one hour prior to CLEVOR administration.

<sup>&</sup>lt;sup>b</sup> Tachycardia resolved for most dogs within 4 hours after dose administration

<sup>&</sup>lt;sup>c</sup> Urinalysis results were reported for only 86 dogs (66 administered CLEVOR and 20 control)

d All three dogs had elevated alanine aminotransferase. Additionally, one of the dogs also had an elevated aspartate aminotransferase and another of the dogs also had an elevated alkaline phosphatase and total bilirubin.

### **ANIMAL SAFETY:**

In a laboratory study, 32 healthy Beagle dogs aged 4.5 - 5.5 months were administered CLEVOR at 1X, 3X, and 5X the proposed labeled dose of 2.7-5.4 mg/m² (0.23-0.31 mg/kg), repeated once after 20 minutes [total dose of 8.5-10.6 mg/m² (0.45-0.62 mg/kg)] (dose divided between both eyes), for 3 days.

Dogs in the CLEVOR groups generally vomited within 5 - 10 minutes of dose administration and none of the dogs in the saline group vomited. Vomiting occurred as often as every 1 - 2 minutes and lasted 1 - 2 hours. Additional systemic effects of CLEVOR included retching, salivation, hunched posture, tremors, labored breathing, lethargy, ventral and lateral recumbency, transient tachycardia, transient decrease in indirect systolic blood pressure (but not less than 125 mmHg), and a dose dependent decrease in body temperature (although all temperatures remained within normal limits). Local ocular effects of CLEVOR included ocular discharge, hyperemia, conjunctival erythema, blepharospasm, ptosis, third eyelid elevation, and positive corneal fluorescein staining. All CLEVOR-related observations resolved within 6 hours post-dosing. There was a dose dependent decrease in food consumption for dogs in the CLEVOR groups. Some dogs in the CLEVOR groups also had slight decreases in body weight. There were no effects on gross or microscopic pathology.

### **STORAGE CONDITIONS:**

Store in the original package in order to protect from light at controlled room temperature  $20\text{-}25^{\circ}\text{C}$  (68-77°F) with excursions permitted to  $15\text{-}30^{\circ}\text{C}$  (59-86°F). After the first dosing, the opened dropper should be kept in the aluminum pouch. The content should be used and discarded within 30 minutes after opening the aluminum pouch.

### **HOW SUPPLIED:**

CLEVOR is packaged in a unit-dose low density polyethylene dropper. Each dropper is packaged in an individual aluminum foil laminate pouch. The pouch/pouches are further packaged in a carton with the same number of leaflets as the number of unit-dose droppers.

Package sizes: Single package of 1 unit-dose dropper and multipackage of 5 unit-dose droppers.



### **REFERENCES:**

1. Swagzdis J, et. al., (1986) Pharmacokinetics of dopamine-2 agonists in rats and dogs. J Pharm Sci 75 (10): 925-928.
2. Ramji J et al., (1999) Disposition of ropinirole in animals and man. Xenobiotica. 29 (3): 311-325.

3. Mico B et al., (1986) Functional group metabolism of dopamine-2 agonists: Conversion of 4-(2-Di-n-propylaminoethyl)-2-(3H)-indolone to 4-(2-Di-n-propylaminoethyl)-7-hydroxy-2-(3H)-indolone. J Pharm Sci 75 (10): 929-933. 4. Reavill C et al., (2000) Comparative pharmacological study of ropinirole (SKF-101468) and its metabolites in rats. J Pharm Pharmacol 52 (9): 1129-1135.

CLEVOR is a trademark of Orion Corporation

Manufactured by: Orion Corporation



Distributed by: Vetoquinol USA, Inc. Ft. Worth, TX (USA) 76137 1 (800) 267-5707 www.vetoquinolusa.com

(vetoquinoL

Issued 06/2020

Approved by FDA under NADA # 141-534

# CLEVOR® OPHTHALMIC SOLUTION

CLEVOR® (ropinirole ophthalmic solution)

SKU: 462253

Each box contains 5 single-use droppers

Clevor® eye drops are presented in a 0.3 mL single-use dropper (30 mg/mL) that contains approximately 11 drops.





For more information go to: www.vetoquinolusa.com/clevor









### SELECTIVE ACTIVE INGREDIENT<sup>1</sup>

Ropinirole quickly targets the right receptors for vomiting.



### FAST ONSET OF ACTION AND SHORT DURATION OF VOMITING<sup>2</sup>

Proven in a randomized, double-blind, placebo-controlled clinical study.



### NON-INVASIVE ADMINISTRATION

Injectionless choice that is both user-friendly and dog-friendly.



### **EASY TO ADMINISTER<sup>2</sup>**

96% of users assessed the administration to be easy or very easy.



### **CONVENIENT, SINGLE-USE PRESENTATION**

Ready-to-use dropper provides one treatment for a dog.

### References:

- 1. CLEVOR® (ropinirole ophthalmic solution) [package insert] Orion Pharma. 2020
- 2. Suokko, M et al. Vet Rec (2019), doi:10.1136/vr.104953.



